Santa Beginning Sounds

Beginning Sounds of Pictures





Teacher Instructions: Print beginning sound cards in color on white cardstock. Laminate for durability and cut cards apart. To indicate the correct answer provide students clothespins so they may clip it over the answer or dry erase markers so they may circle the answers. Make multiple copies of the answer recording sheet.

To use the scan and check feature, you will need to provide your students with a smart device with an application that can scan and read QR codes.


How to use:

- I. Choose a card.
- 2. Indicate the correct answer by clipping a clothespin over it or by circling it with a dry erase marker.
- 3. Write the answers on the answer recording sheet.
- 4. Scan the QR code and check the answers.
- 5. Color the candy cane next to each correct answer.





@www.teachingwithnancy.com




@www.teachingwithnancy.com

3.





9



©www.teachingwithnancy.com

@www.teachingwithnancy.com

6.














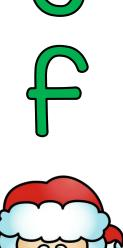






©www.teachingwithnancy.com 8.







©www.teachingwithnancy.com



©www.teachingwithnancy.com





@www.teachingwithnancy.com













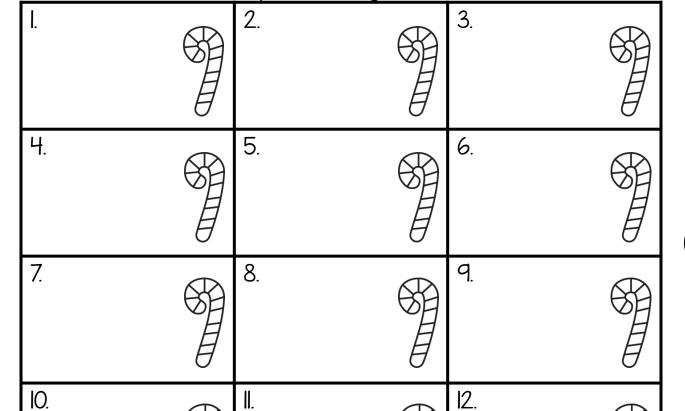




Name: ______

Beginning Sounds

Write the letter each picture begins with.



Scan the QR code to check your answers.



Color the candy cane if your answer is correct.

@www.teachingwithnancy.com

Credits and Terms of Use

Graphics and fonts in this product are protected by copyright.

Whimsy Clips <u>www.whimsyclips.com</u>

Educlips http://edu-clips.com/

Graphics by the Pond http://graphicsfromthepond.blogspot.com/

Scrappin' Doodles http://www.scrappindoodles.com/

This product is for the personal classroom use of one teacher only. No commercial use or sharing of this product through internet groups, blogs, list servers, forums, offline groups, school district websites, servers, or personal websites. This product may not be shared or passed through e-mail or any graphic group or forum. Mass production is prohibited and it may not be sold on your personal website.

To receive notifications of my new products, freebies, sales and giveaways, please follow my store. For additional teaching ideas and resources visit my blog at www.teachingwithnancy.com

I value your feedback.



